# Topology optimization of crash structures – creativity versus computer-based algorithms

Axel Schumacher\* & Christopher Ortmann\*\*

\*Bergische Universität Wuppertal, Lehrstuhl "Numerische Methoden und Optimierungsverfahren in der Produktentwicklung", Fachbereich D - Maschinenbau, Gaußstraße 20, D-42119 Wuppertal, Germany, schumacher@uni-wuppertal.de, Tel. ++49-(0)202-439-2386 and ++49-(0)170-2953616

\*\*Hochschule für Angewandte Wissenschaften Hamburg, Department Fahrzeugtechnik und Flugzeugbau, Berliner Tor 9, D-22089 Hamburg, Germany, christopher.ortmann@haw-hamburg.de, Tel. ++49-(0)40-42875-8828

## 1 The research project CRASH-TOPO

The development of crash-loaded structures is still ambitious, especially if topology and shape variations have to be taken into account [1]. The research project CRASH-TOPO "Methodical and Software-Technical Implementation of Topology Optimization for Crash-loaded Vehicle Structures" founded by the German Ministry of Education and Research (BMBF) work in this area. Research partners are the Automotive Simulation Center Stuttgart e.V. (asc(s), the DYNAmore GmbH, the SFE GmbH and the Hamburg University of Applied Sciences. Associated partners are Daimler, Opel, Porsche and the Goethe-University Frankfurt.

The part of the Hamburg University of Applied Sciences is the development of the combined topology and shape optimization of profile structures (especially aluminium extrusion components) considering all relevant crash loads. We have an outer loop for the topology changes done by design rules and an inner loop for the shape variation done by mathematical optimization algorithms (using LS-OPT). The flexible description of the geometry is done by a mathematical graph together with the CAE software SFE CONCEPT. The crash simulation is done by LS-DYNA.

## 2 An application example

Figure 1 gives the arrangement of an application example ( $v_0 = 29 \text{ km/h}$ ). The structure is pushed by a rigid wall with a mass of 85 kg against the rigid pole. The goal is the minimization of the maximum reaction force in the rigid wall. The task is to optimize the rocker of a vehicle. The detailed specification list is summarized in table 1.

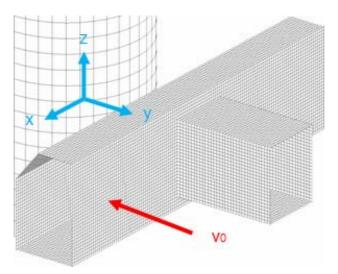


Fig. 1: Arrangement of an application example

Objective:	minimization of the maximum absolute value of the reaction force at the moved rigid wall		
Design variables:	topology, shape and thickness of the rocker profile		
Functional constraints:	mass of the structure ≤ 2.801 kg		
	intrusion in the rocker ≤ 70 mm		
	1.6mm ≤ wall thickness ≤ 3.5 mm		
Manufacture constraints:	angle between two walls ≥ 15°		
	distance between two walls ≥ 10 mm		

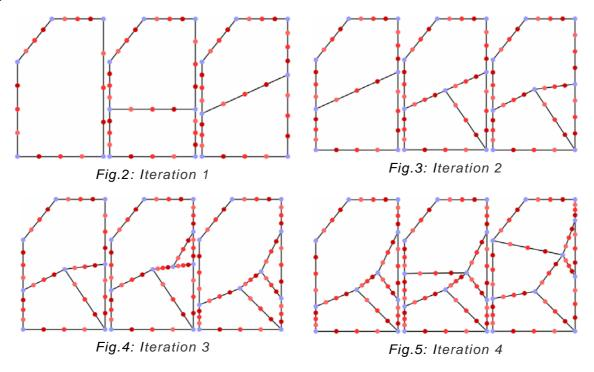
Tab. 1: Specification list of the rocker optimization

#### 3 Results of the automatic optimization

The details of the graph and heuristic based topology optimization method are given in [2,3,4]. The topology changes are done by heuristics. These topology design heuristics are:

- delete unnecessary walls
- support fast deforming walls
- remove small chambers
- balance energy density
- scale wall thicknesses

Figures 2 to 6 show the history of the automatic optimization loop. The left structure in the single figures is the initial design of the specific iteration, the middle structure is the design after activation of the topology design heuristic and the right structure is the design after the inner loop shape optimization with LS-OPT.



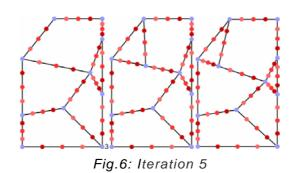


Figure 7 shows the deformation plots of the initial design (empty profile) and the optimal design. Figure 8 shows the reaction force over the time. The maximal force of the optimal structure is 43.4 kN.

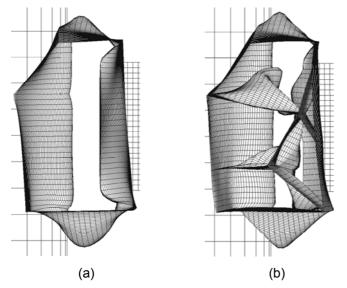


Fig. 7: Graph description of the optimal structure (a), the deformation plots(b,c)

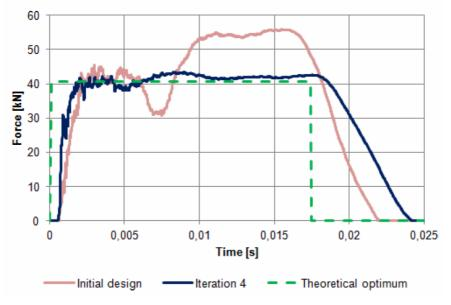



Fig. 8: Reaction force over the time of the result of the automatic optimization

#### 4 Results of intuitive solutions

The problem is to find a global optimum for such complicated tasks. The question is: Is it possible to find similar or better results by intuitive approaches?

In figure 9 to 12 are the designed profiles of the student groups [5]. The students used CATIA, PATRAN, HyperMesh and LS-DYNA. The single working groups followed different approaches for the structural improvements. Beside the intuitive approach of creating and changing of the designs, the groups generated strategies like the following: In case of a good profile: 1) Analysis of the buckling mode, 2) small modification, 3) wall thickness variation. Table 2 and figures 13 and 14 summarize the results.



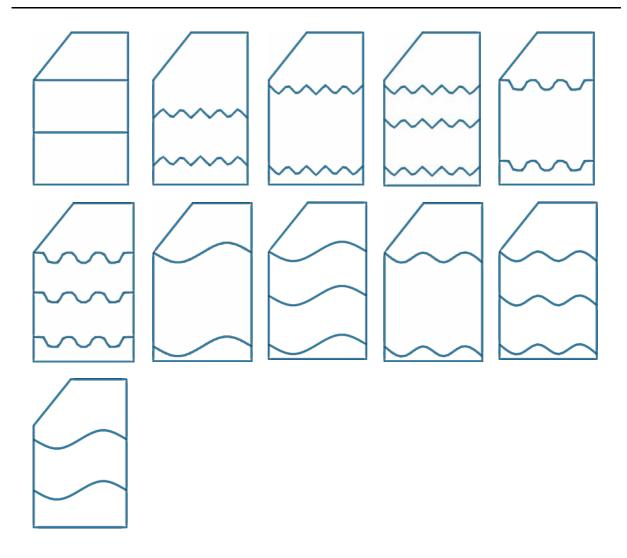
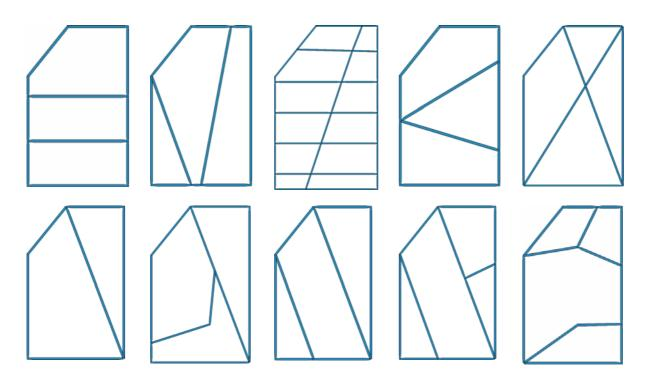


Fig. 9: Rocker profile designs of the student working group R1



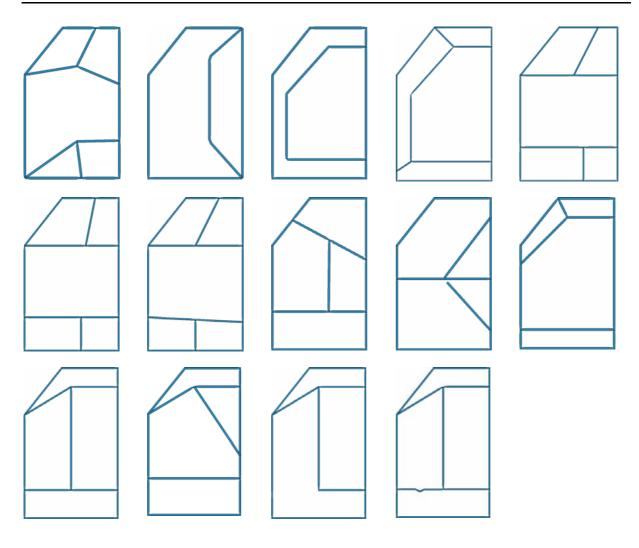
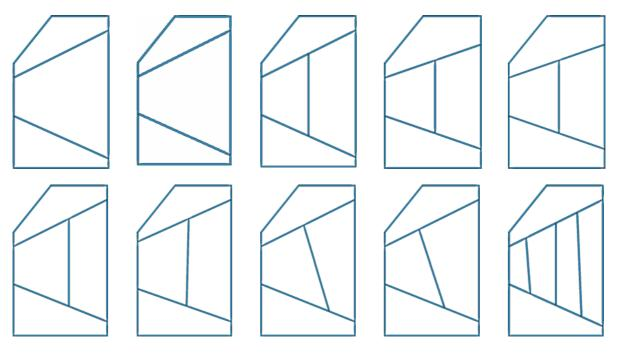


Fig. 10: Rocker profile designs of the student working group R2



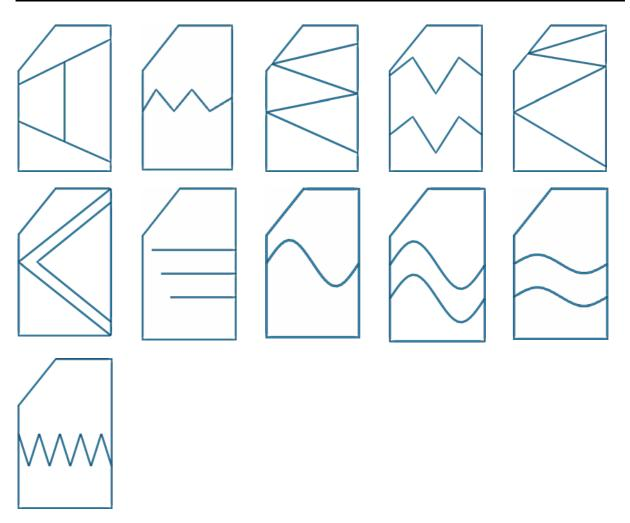


Fig. 11: Rocker profile designs of the student working group R3

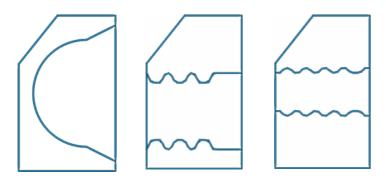


Fig. 12: Rocker profile designs of the student working group R4

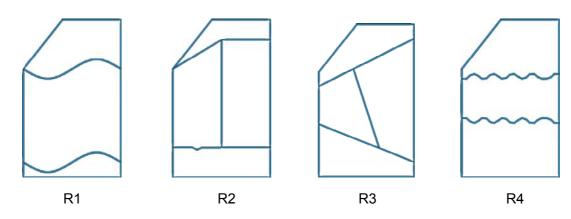


Fig. 13: Best results of four students groups

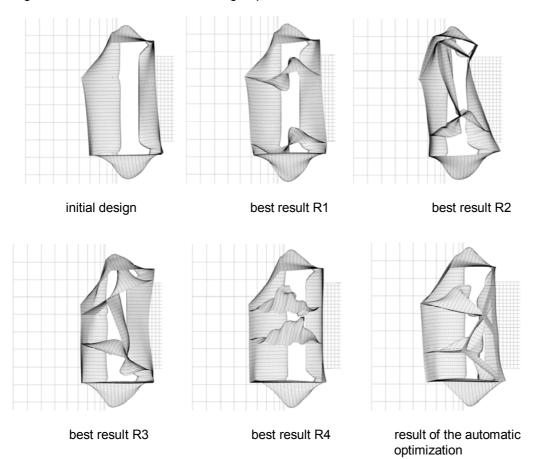


Fig. 14: Deformation plots of the designs

	max. RW force [kN]	mass [kg]	intrusion [mm]	wall thickness [mm]
Initial design	55.82	2.80	69.03	3.50
R 1	44.76	2.51	69.79	2.18
R 2	44.65	2.47	68.73	1.79
R 3	44.30	2.36	69.99	1.82
R 4	45.97	2.34	69.77	2.00
Optimizer	43.42	2.29	69.95	1.63

Tab. 2: Comparison of the different results

The results of the student groups are not as good as the results of the mathematical optimization, but nearby.

#### **5** Acknowledgements

This research was supported by the "Bundesministerium für Bildung und Forschung" (Federal Ministry for Education and Research) within the scope of the research project "Methodische und softwaretechnische Umsetzung der Topologieoptimierung crashbeanspruchter Fahrzeugstrukturen" (Methodological and technical realization of the topology optimization of crash loaded vehicle structures). Beside the Hamburg University of Applied Sciences, the Automotive Simulation Center Stuttgart (asc(s), the DYNAmore GmbH and the SFE GmbH are involved in the project. Among others, the associated project partners are: Adam Opel AG, Daimler AG, Dr. Ing. h.c. F. Porsche AG and Volkswagen Osnabrück GmbH. The involved students at Hamburg University of Applied Sciences are member of the course "Passive Saftety". The work has been done by Andreas Mennen, Sebastian Ortmann, Michael Wtorow, Leon Hartung, Malte Schmidtke, Marie Möbius, Thomas Köstenbauer, Sören Picker und Dominic Maximilian Kloth.

### 6 Literature

- [1] Schumacher, A.: "Optimierung mechanischer Strukturen Grundlagen und industrielle Anwendungen", Springer-Verlag, Heidelberg, 2005
- [2] Schumacher, A.: Ortmann, C. (2012): "Regelbasiertes Verfahren zur Topologieoptimierung von Profilquerschnitten für Crashlastfälle", Tagungsbuch "Karosseriebautage Hamburg 2012, Vieweg-Verlag, Wiesbaden
- [3] Ortmann, C., Schumacher, A.: "Kombination von mathematischen Verfahren und aus Expertenwissen abgeleiteten Heuristiken zur topologischen Auslegung crashbelasteter Profilquerschnitte in Karosseriestrukturen", Contribution on SIMVEC in Baden-Baden, 20.-21. November 2012, will be published as a VDI report
- [4] Ortmann C., Schumacher A.: "Graph and heuristic based topology optimization of crash loaded structures", will be published in Structural and Multidisciplinary Optimization
- [5] Schumacher, A., Ortmann, C.: "Crashoptimierung Vergleich Intuition und Algorithmus", will be published in Mobiles 37, 2012