ARUP

James Dilworth
Laura Rovira Crespo

Fluid Structure Interaction Simulation of Hood Flutter

Outline

- Aeroelastic Phenomena
 - Extraneously Induced Excitation
 - Instability Induced Excitation
 - Movement Induced Excitation
- Hood Flutter Study
- Hood Flutter FSI Analysis Outline
 - Pressure profile on DrivAer model
 - Time-varying loads from wake of preceding vehicle
 - FSI of spoiler
 - 2D FSI of flexible hood
- Conclusions

3 groupings for aeroelastic phenomena from Naudascher & Rockwell:

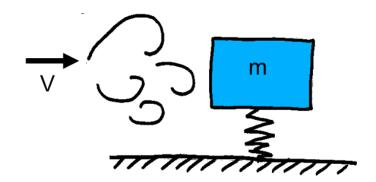
1. Extraneously Induced Excitation **Instability Induced Excitation** 3. Movement Induced Excitation

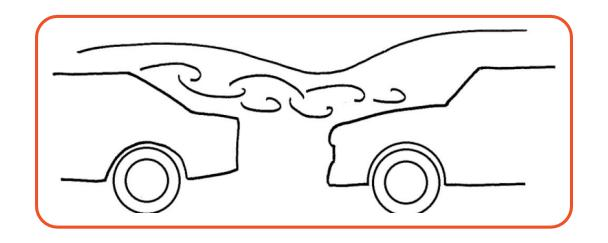
1. Extraneously Induced Excitation

Excitation caused by fluctuations in the oncoming flow conditions.

Examples:

- Buffeting
- Vortex shedding from upstream body



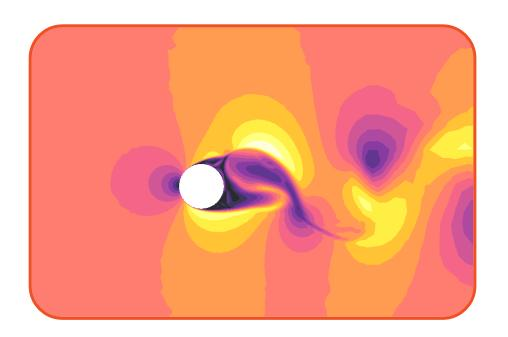


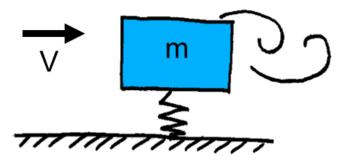
2. Instability Induced Excitation

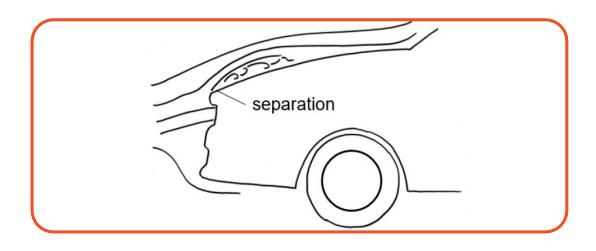
Excitation caused by flow instability about the structure.

Examples:

- Vortex shedding
- Separation





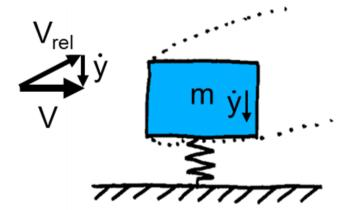


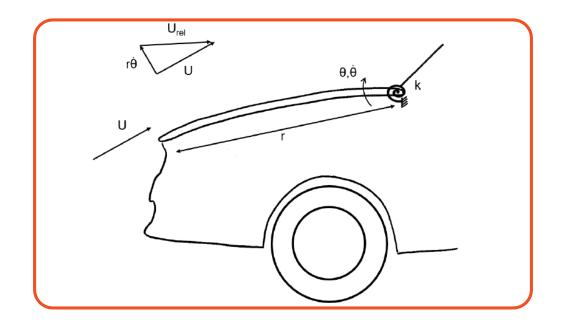
3. Movement Induced Excitation

Excitation caused by fluid forces arising from movements of structure.

Examples:

- Classical flutter
- Gallop





Hood Flutter Study

If we want to minimise the risk of hood flutter during design, what tools are there to analyse this problem?

One way coupled CFD and FEA

- Apply pressure time histories
from CFD to FEA model

Fully coupled FSI simulations

Aeroelastic wind tunnel tests

Track testing



Requirements: What do we need from FSI simulations to make them useful for bonnet flutter analysis?

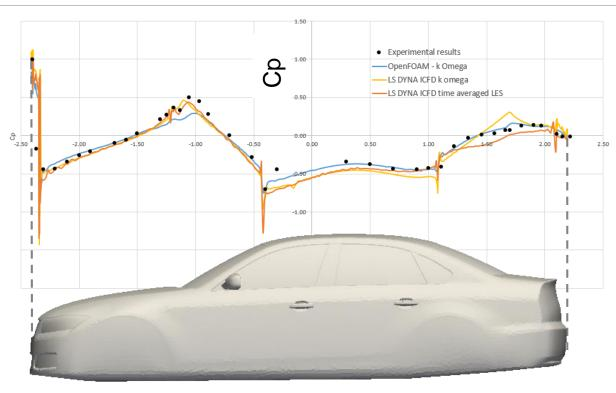
- Accurate representation of Physics
 - Strong, two way Coupling
 - High fidelity CFD
 - Bonnet gap opening
 - Engine bay flows
 - Opening mechanism
- Scalability

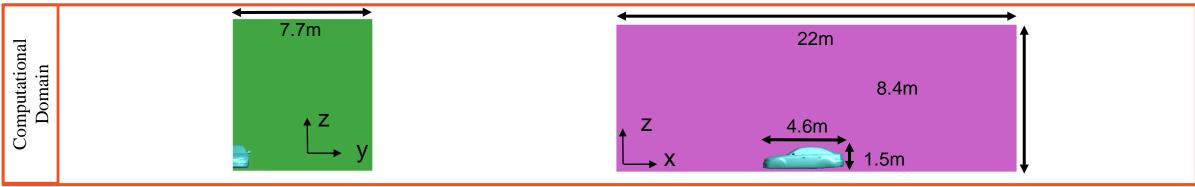
Hood Flutter FSI Analysis - Outline

- 1. Validation of ICFD solver using DrivAer generic car model
- 2. Simulation of unsteady loads from the wake of a preceding car
- 3. FSI simulations of a spoiler on the DrivAer car
- 4. 2D FSI simulations of separated flow over a flexible hood

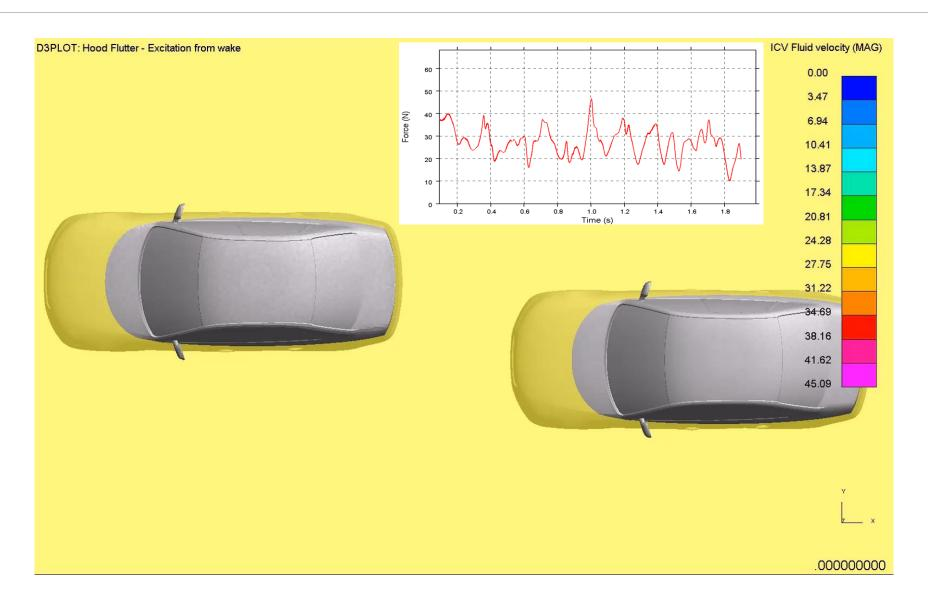
Pressure profile on DrivAer model

- Comparison is made to experimental pressure profile from TUM.
- Two ICFD simulations:
 - Steady state k-ω
 - Transient LES
- Steady state OpenFOAM k-ω simulation for comparison.
- Flow is sensitive to turbulence model.



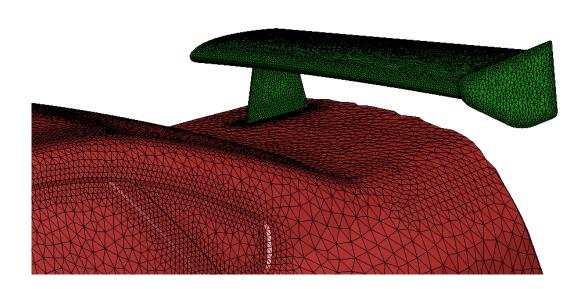


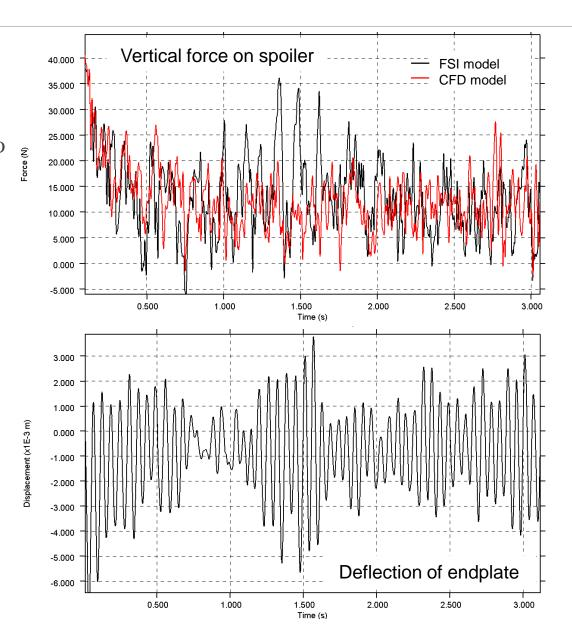
Time-varying loads from wake of preceding vehicle




FSI of spoiler

- Structural model of plastic spoiler added.
- Some difference in vertical loads, but load fluctuates due to eddies from rear window.
- Endplate of the spoiler visibly deflects.



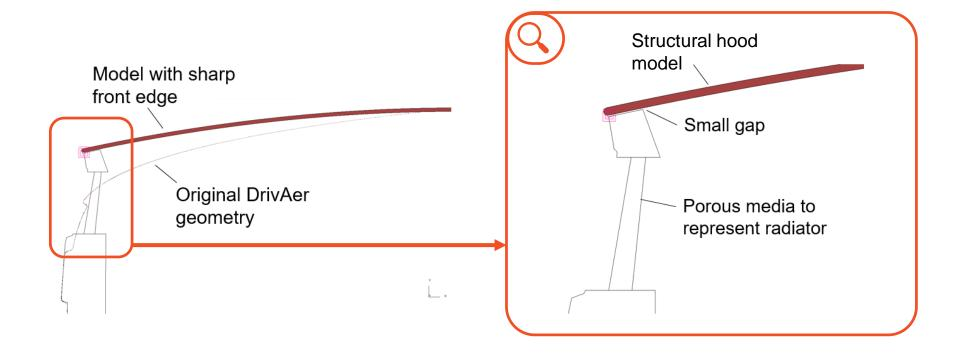


FSI of spoiler




2D FSI of flexible hood

- Hood leading edge raised to promote separation.
- Thin gap under hood can open up.
- Non-linear spring on front edge to act as contact.



2D FSI of flexible hood



Conclusions

Conclusions:

- Validation of pressure profile around generic car geometry.
- Reproduction of structure excitations generated by the wake of a preceding vehicle.
- Model instability induced vibrations using the FSI tools.

Challenges:

- Complex models, long run times.
- Instability issues associated with remeshing.
- Validation required with results from aero-elastic wind tunnel testing.

ARUP